
JOH. BARTH & SOHN, NÜRNBERG 85 NÜRNBERG 1, SCHLIESSFACH 1227, TEL.: 09 11/4 94 21-23, TELEX: 06/22 030, TELEGRAMM: BARTHSOHN, NÜRNBERG

HOPS 1977/78



	INDEX	Page
Political Situation	Peace efforts in Middle East unsuccessful. Conflicts in Africa. Spectacular actions on the part of international terrorism	1
Economic Situation	GATT celebrates 30th birthday. OECD measures to stimulate economy. Fed. Rep. of Germany fears its exports endangered. Economic growth not up to expectations. Price increase 1977 only 3.9 %. Some 1 million unemployed	1
World Beer Production	- broken down by countries	2
	— Increase in 1977 about 22.7 million hl = 2.7 %	3
1977 CROP Market Survey	Intervention by Hallertau Producer Group fixes lower price limit. Large pur- chases for stocks give rise to shortage of supply and increase in price. Lively demand for aroma hops	3
Contract Market	Reduction of percentage of hops under contract to German breweries. Clearing measures in EC will probably cause short supply of aroma hops	3
Acreage and Hop Production	'76/'77 — broken down by countries	4
Hop Products	Purchases for stocks stimulate extract and pellets. Some 52 % of world hop production processed. More countries setting up own extract and pellet plants	5
Bitter Values 1977	— only average values. Mild winter in Europe results in rapid decrease of $\boldsymbol{\alpha}$	5
	Alpha Worldwide — alpha now only 8 gm/hl. Alpha surplus 1977 some 250 tons	6
EUROPEAN COMMUNITY	Spain requests membership. Producer aids 1976 and 1977. From 1977 onwards, aids in accordance with variety groups. From 1978 crop onwards, certification of varieties. Aids for change of varieties and grubbing. Cultivation stop until 31. 12. 1979	7/8
FED. REP. OF GERMANY	Growth 1977: favourable conditions prevailing, alpha equals average of the last 10 years	9
Crop Estimate	Thanks high yield of Northern Brewer, estimated crop was greatly exceeded. Largest harvest since 1973	9
Purchase from Farmers	Purchases for stocks lead to narrowing of the market and price increase begin- ning October	9
Nuremberg Market	Large sales even before picking started. Market-regulating function confirmed	9/10
Acreage	General reduction in cultivation, in particular Spalt and Hersbruck	10
Varieties	Further reduction of Hallertau Mittelfrüh. New aroma variety "Perle"	10/1
ENGLAND Varietles	Crop expectations not fulfilled, α values also disappointing Increase in the bitter hops Target, Northdown, Challenger and Saxon	11
FRANCE	Excellent quality of crop. Weather conditions unfavourable for Brewers Gold. Spot market aligned to Hallertau prices	<u>11</u> 11/1
Varieties	Hop acreage decreased by 6.4 %. Increase only of Brewers Gold	12
Hop Market	Conformation to the EC regulations	12
BELGIUM	Brewers Gold, low α only. With sell-out of German bitter hops, Belgian exports increased. Producer prices remain unsatisfactory	12/1
Varieties	Virtually no change with respect to previous year	13
IRELAND	Crop 30 % larger than 1976. Fuggles to be replaced by bitter hops	13
CZECHOSLOVAKIA	Record harvest of average quality. Increase in production planned for 1978	14
JUGOSLAVIA	Better crop than 1976 in SLOVENIA. Good BACKA crop made possible exports	14
POLAND	Damage due to storms shortly before picking reduced top quality percentage Quality of 1977 crop exceeded expectations	14
USSR	Domestic production fails to cover requirements, imports necessary	14/1 15
HUNGARY	Brewers Gold best suited for cultivation	15
SPAIN	Poorest crop since 1971. Existing stocks of hops/extract sold	15
PORTUGAL	Unfavourable weather results in poorest crop in 15 years	15
AUSTRIA	MÜHLVIERTEL produces large hop crop, as well as STYRIA	16
GREECE	Further decrease in hop growing. Only Brewers Gold cultivated	16
SWITZERLAND	No change, sales guaranteed	16
UŜĂ	Feared water shortage did not materialize. Heatwave in August damaged cone formation. Average quality	16
Market Development	Quiet market until mid-October. Reserve Pool cleared of 1977 hops by the be- ginning of November	16
Contract Market	Sales quota for 1978 100 %. Reservations on the part of farmers for 1981 and subsequent crops	17
Varieties	Trend towards bitter hops. Increased interest in new varieties	17
CANADAARGENTINA	Crop better that 1976. No changes planned Part of the crop processed to pellets	17
TURKEY	BILECIK: Problems with irrigation during the dry summer	18 18
INDIA	Promotion of hop growing. Two crops a year. Trials with numerous varieties	18
1978 CROP / ARGENTINA	High alpha content in the new crop	19
AUSTRALIA	Yield 15 % down on previous year. Small farmers give up. 1978 crop sold out	19
NEW ZEALAND	Domestic breed "Supreme" produces 13 % alpha	19
Growth 1978	Cold spring in Europe retards growth. Fed. Rep. of Germany: 1,500 ha. cleared, including 58 % aroma hops. USA: Hop-growing area increased by 145 ha.	19
	EC - 2,125 ha., USA + 145 ha., real decrease Western Hemisphere 1,980 ha.	_

Hops 1977/78

Important international conflicts were to be observed at a number of different places. The efforts of Egypt and Israel to find a peaceful solution to the Middle East conflict were nullified by military actions in the Lebanon. Ethiopia was able to regain control over the Ogaden region only with help from foreign countries. In Rhodesia, a transitional government comprising both whites and blacks was established, but not recognized by the black nationalists. In Namibia, too, negotiations are still going on, the aim of which is to transfer the power of government to the black population. In 1977/78, too, international terrorism continued to chill the world with a number of spectacular actions. The necessity of close international cooperation to combat terrorism, led to a number of gratifying successes being achieved.

On 18. 10. 1977, the General Agreement on Tariffs and Trade (GATT) celebrated its 30th birthday. International cooperation has been particularly successful in the sphere of the reduction of customs duties, the abolition of quantitative restrictions of imports, exceptions being made for countries in balance of payment difficulties and preferential treatment.

Almost all the countries of the OECD (Western Europe, USA, Japan) again introduced measures to reactivate demand and production. Attempts are intended to stimulate private consumption by making tax concessions. The high unemployment continued to cause international concern, since its elimination is possible only by the creation of new work places, that is, by increased investments which, however, are not being made to the required degree. In the USA, the Prime Rate (roughly corresponding to the German Bank Discount Rate) was increased to 8.5 %.

Due to the considerable drop in the value of the dollar, the **Federal Republic of Ger**many sees danger ahead for its exports. In 1977, the Gross National Product increased by only 2.4 %, which was the lowest increase ever. The original growth target of 5 % was not achieved. The balance of current transactions closed with a surplus of 8.2 billion DM. The cost of living increased in 1977 only by a gratifying 3.9 %. This figure secured for Germany a leading position in the world. Admittedly, the number of unemployed remained, on average over the year, somewhat in excess of one million. For the first time since 7 months, this figure decreased below one million in May 1978. On the 15. 12. 1977, the Bank Discount Rate was reduced by $\frac{1}{2}$ % to 3 %.

1 ha = 2.934 bayr. Tagwerk 1 ha = 2.471 acres 1 bayr. Tagwerk = 0.341 ha = 0.405 ha 1 acre $1 \text{ hl} = 100 \text{ l} = \frac{26.42 \text{ gall} = 0.8523 \text{ bbl (USA)}}{22.01 \text{ gall} = 0.6114 \text{ bbl (Brit.)}}$ 1 bbl (USA) = 31 gall = 1.1734 hl 1 bbl (Brit.) = 36 gall = 1.6356 hl 1 metr. Tonne = 1,000 kg = 20 Ztr. = 2,204.6 lbs $1 \text{ Ztr.} = 50 \text{ kg} = 110.23 \text{ lbs} = \frac{1.102 \text{ cwt (USA)} 1 \text{ cwt (USA)} = 100 \text{ lbs} = 45.359 \text{ kg}}{0.984 \text{ cwt (Brit.)} 1 \text{ cwt (Brit.)} = 112 \text{ lbs} = 50.8 \text{ kg}}$ 1 cental (Brit.) = 100 lbs = 45.359 kg = 0.9072 Ztr.1 kg = 2.20462 lbs 1 lb = 0.45359 kgConversion of thermometer degrees in Fahrenheit and Celsius: A Contraction (86-32) 5 $= 30^{\circ} C$ $30^{\circ} C = 3$ $+ 32 = 86^{\circ} F$ 5 9

the rest of the line case of reproduction please give credit to Joh. Barth & Sohn, Nürnberg of excellence of

Political Situation

Economic Situation

 ± 1.04

Production of Beer 1977

Germany, Fed. Rep. 94.300 United Kingdom 66.085 USSR 65.000 France 22.772 Czechoslovakia 22.500 Germany, Dem. Rep. 22.000 Spain 18.600 Belgium 14.035	b. f. Kenya Cameroons Ivory Coast Angola Zambia Rhodesia Ruanda-Burundi	13.511 2.500 2.000 1.050 1.030 967 900	731.541
United Kingdom 66.085 USSR 65.000 France 22.772 Czechoslovakia 22.500 Germany, Dem. Rep. 22.000 Spain 18.600	Kenya Cameroons Ivory Coast Angola Zambia Rhodesia Ruanda-Burundi	2.000 1.050 1.030 967	
USSR 65.000 France 22.772 Czechoslovakia 22.500 Germany, Dem. Rep. 22.000 Spain 18.600	Cameroons Ivory Coast Angola Zambia Rhodesia Ruanda-Burundi	2.000 1.050 1.030 967	
Czechoslovakia . 22.500 Germany, Dem. Rep. 22.000 Spain 18.600	Ivory Coast Angola Zambia Rhodesia Ruanda-Burundi	1.030 967	
Germany, Dem. Rep 22.000 Spain	Angola Zambia Rhodesia Ruanda-Burundi	967	
Spain	Zambia Rhodesia Ruanda-Burundi		
	Ruanda-Burundi	900	
Belgium 1 14 035 L			
		892	
Netherlands 13.970	Mozambique	850	
Poland 12.069	Tanzania	780	
Jugoslavia 9.588	Ghana	705	
Denmark . 8.453	Algeria	600	
Romania 7.910	Gabun	450	
Austria 7.611	Ethiopia	410	
Italy 7.338	PR Congo (Brazzav.).	377	
Hungary 7.003	Egypt	350	
Ireland 5.659 Bulgaria*) 5.200	Morocco	330	ļ
Sweden 4.515	Tunisia	320	
Switzerland 4.033	Senegal	250 248	
Finland	Central Africa	240	
Portugal	Upper Volta	190	
Norway 1.984		185	
Greece 1.720	PR Benin (Dahomey)		
Luxembourg 703	Uganda		
Malta	Mauritius	165	
Iceland	Tchad	160	
Europe 4	28.072 Southw.Afr. (Namibia)	130	1
	Liberia	120	
USA1)	Sudan	90	
Brazil 23.000	other countries	304	
Mexico	Africa		30.431
Canada		41.242	
Colombia 10.123 Venezuela 7.500	Japan Philippines	6.000	
Peru	South-Korea		
Cuba*)	Turkey		1
Argentina	China, Peoples Rep.*)	1.750	
Ecuador 1.600	Taiwan	1.620	
Chile 1.383	Vietnam*)	1.500	
Bolivia	Malaysia a. Singapore	1.190	
Guatemala 675	Thailand		
Dominican Rep 605	India*)	850	
Uruguay 600	Hongkong	600	
El Salvador 600	Iran	570	· .
Jamaica	Indonesia	531	
Nicaragua 550	Israel	424	
Costa Rica		305	
Puerto Rico	Cyprus	135	
Paraguay 430		115	6
Panama 400	Syria	80	
Honduras	Sri Lanka (Ceylon)	71 49	
Trinidad and Tobago 290	Jordan Pakistan	49 27	
Martinique and Guadeloupe 96			00.040
	13 460		62.610
America	Australia	19.511	
South Africa 6.000	New Zealand	4.180	
Zaire 4.196	Tahiti	96	
Nigeria 3.315	Australia/Oceania		23.787
	31.541 Total		848.369
Ļ		l	

*) Estimate *) USA: Above figure refers to beer produced in 1977, i.e. including non-taxable and exported quantities

.

From 1976 to 1977, the increase in world beer production was about 22.7 million hectolitres = $2.7 \,$ %. For the first time a reliable figure was obtained from the USSR, which explains the drop in Europe. In contrast, America, Asia and Africa were all able to increase their beer production markedly.

1977 Crop

Assessments that became known shortly before harvesting began, indicated that the 1977 crop would be about 100,000 Ztr. (5,000 tonnes) larger than that of the previous year. In view of ample stocks generally held by the breweries, and the fact that in many countries beer sales were stagnant, or even reduced, it seemed as though it would not be possible to place the whole of this crop. As a result, the 1977/78 season in Europe began with a price depression unknown since the introduction of advanced contracts in 1958. In the USA, on the other hand, the market remained firm.

Thanks to the intervention of the Hallertau Producers Group, which took up all the free hops offered, irrespective of variety, at a price of DM 100,— per 50 kilogrammes, a further decline in producer prices was prevented at the beginning of September, 1977. The other European markets conformed to this line on prices. The resulting price level was so attractive that even well-provided breweries bought up large quantities for their stocks. Soon, purchasing from the farmers was no longer in step with sales. By the end of October/beginning of November, 1977, there was a shortage of supply on the European markets, which resulted in an increase in prices. In the main, the varieties with high bitter content were affected. By March, 1978, the German crop, the second largest since 1973, was virtually sold out.

At purchase prices from farmers of DM 250,— per 50 kilogrammes, in November 1977 for European products, US hops became interesting on the export markets, this development arising not least in consequence of the dropping value of the dollar. Most American hops were delivered from brewery stocks.

While, on the one hand, the placing of the whole of the 1977 hop crop was gratifying, on the other hand, purchasing for stock represents a burden on the 1978 market, and subsequent crops. The normalization of the hop market, in particular with respect to hops with high bitter content, cannot be expected in the near future. This fear is compounded by the slowing growth in world beer production. For German hop exports, the unfavourable relationship of the German mark to the US dollar is a considerable complication.

One ray of hope is, however, the again increasing demand for aroma hops.

While in the USA, supply and demand are relatively balanced (some 95%) of the next crop is already under contract), the European Community is much more dependent on the spot market, that is, the sale of non-contractual hops. The lower prices for non-contractual hops observed since 1973, have resulted in doubts being expressed as to the usefulness of advanced contracts. In many cases, German breweries have reduced their percentage of contractual buying from 80-90% to 50-60%.

The grubbing of hop acreage in the European Community, affects almost 60% aroma hops so that a shortage of offers may be expected for these varieties. This is particularly the case in the 1978 crop. The increase in price for the 1978-80 crops involving aroma hops underlines this situation.

On the basis of average crop yield, the percentage of contractual hops in the 1978 crop can be estimated as follows:

2 . . .

Fed. Rep. of Germany	75 %	USA	96 %
France	30 %	CSSR	 90 %
Belgium	10 %	Jugoslavia	80 %

Market Observations

> Contract Market

3

Acreage and Hop Production

		1976			1977	
Country	Acreage hectares	ϕ ton per ha	Crop tons = 1.000 kg	Acreage hectares	ϕ ton per ha	Crop tons = 1.000 kg
Hallertau	16.563	1,45	24,075,7	16.290	1,98	32.285,6
Spalt	1.000 285	1,40 1,26	1.406,5	932 244	1,55	1.445,3
Jura	532	1,20	387,7 954,5	244 540	1,70 1,99	416,0 1.077,4
Tettnang	1.269 28	1,18 1,01	1.534,7 28,2	1.221 23	1,37 1,40	1.680,3 32,2
Germany, Federal Rep	19.677	1,43	28.387,3	19.250	1,91	36.936,8**)
Kent	3.206	1,38	4.437,0	3.204	1,19	3.841,5
Hants/Surrey	208	1,38	287,2	206	1,16	240,6
Sussex	273 1.624	1,17 1,36	318,7 2,209,2	266 1.634	1,06 1,28	284,1 2.097,4
Worcestershire	615	1,28	784,3	613	1,25	769,5
England	5.926	1,36	8.036,4	5.923	1,22	7.233,1
Alsace	656	1,70	1.112,5	604	1,87	1.132,5
Burgundy	61 315	0,82	50,0 550,0	67 298	1,14 1,61	76,4
Other Districts	18	1,81	32,5	290	1,66	480,4 25,0
France	1.050	1,66	1.745,0	984	1,74	1.714,3
Aalst	273	1,50	409,2	254	1,76	447,5
Poperinge	671 27	1,96 1,50	1.315,2 40,5	698 30	1,89 1,41	1.325.0
Belgium	971	1,80	1.764,9	982	1,84	42,5 1.815,0
EC-Countries	27.624	1,44	39.933,6	27.139	1,75	47.699,2
Saaz (Zatec)	7.020 1.761	0,92 1,07	6.480,3 1.877,7	7.020 1.787	1,14 1,27	8.072,0 2.270,0
Other Districts	1.296	1,04	1.353,8	1.393	1,34	1.870,0
Czechoslovakia	10.077	0,96	9.711,8	10.200	1,19	12.212,0
USSR	11.300	0, 96	10.900,0*)	11.300	0,97	11.000,0
Slovenia	2.303	1,12	2.574,0	2.189	1,24	2.719,5
	1.062	1,63	1.730,0	990	1,75	1.733,0
	3.365	1,28	4.304,0	3.179	1,40	4.452,5
Germany, Democratic Rep. Poland	2.130 2.170	1,25	2.670,5	2.175 2.329	1,35 1,06	2.944,6
Bulgaria	1.200	0,92	1.100,0	1.400	0.53	750,0*)
Romania	1.100	0,60	660,0	1.100	0,80	880,0*)
Hungary	481	0,82	396,7	501	0,79	400.0*)
Galicia	76	0,70	53,4	53	0,58	31,2
	1.731	1,44	2.494,5	1.737	1,15	2.010,2
Cantábrica	34	0,36	12,4	13	0,43	5,7
	1.841	1,39	2.560,3	1.803	1,13	2.047,1
Other European Countries	422	1,61	678,9	438	1,52	669,4
	61.710	1,22	75.457,8	61.564	1,38	85.528,8
Washington	8.499	2,20	18.670,0	8.386 2.220	2,06 1,89	17.193,0
Oregon	2.185 607	1,86 1,86	4.066,0 1.129,5	2.220	1,89	4.216,1 1.109,1
Idaho	1.214	1,93	2.340,5	1.179	1,98	2.328,3
USA	12.505	2,10	26.206,0	12.396	2,01	24.846,51)
Canada	326	1,14	372,0	326	1,39	455,5
Argentina	314	0,64	200,0*)	340	0,76	260,0
Japan	1.307	1,70	2,222,0	1.287	1,77	2.287,0
Victoria	405 513	1,85 2,20	750,0 1.129,0	442 587	1,35 1,99	776,0 1.330,0
	918	2,20	1.129,0	1.029	1,35	2.106,0
Australia		• •			•	
New Zealand	191	1,65	315,5	191	1,07	204,7
	191 926	1,65 0,95	315,5 880,4*)	191 1.485	1,07 0,74	204,7 1.112,5*)

** Official Weight 3. 3. 1978 1) 1 to = 2.204 lbs = 11,02 Standard bales

, 7

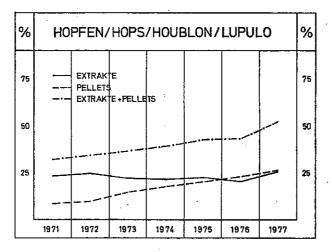
.. .

The unusually large purchases for stocks from the 1977 crop have greatly stimulated the processing of hops to extract and pellets. The reason for this is, of course, the fact that they can be stored for long periods of time and used years later without any appreciably loss of brewing value. In the absence of statistics, we have to rely on **estimates** of the quantities of hops processed into extract and pellets; the following picture then emerges:

Processe	d to	<u>1977</u>	1976
Extract:	Fed. Rep of Germany USA Other countries	ca. 13,675 to ca. 9,425 to <u>ca. 7,050 to</u> ca. 30,150 to	ca. 8,800 to ca. 7,200 to <u>ca. 5,850 to</u> ca. 21,850 to
	= % of world production	ca. 25.8%	ca. 20.3%
Pellets:	Fed. Rep. of Germany USA Other countries	ca. 15,600 to ca. 6,900 to ca. 8,050 to	ca. 11,975 to ca. 6,750 to ca. 5,670 to
	= % of world production	<u>ca. 30,550 to</u> ca. 26.2%	ca. 24,395 to ca. 22.7%

The number of countries in which plants for the extraction and pelletization of hops are being built, is increasing constantly. Insofar as they are not suppliers of the world market, the intention is to process their home-grown hops.

The percentage of the world production of hops processed to extract and pellets is shown in the following graph.

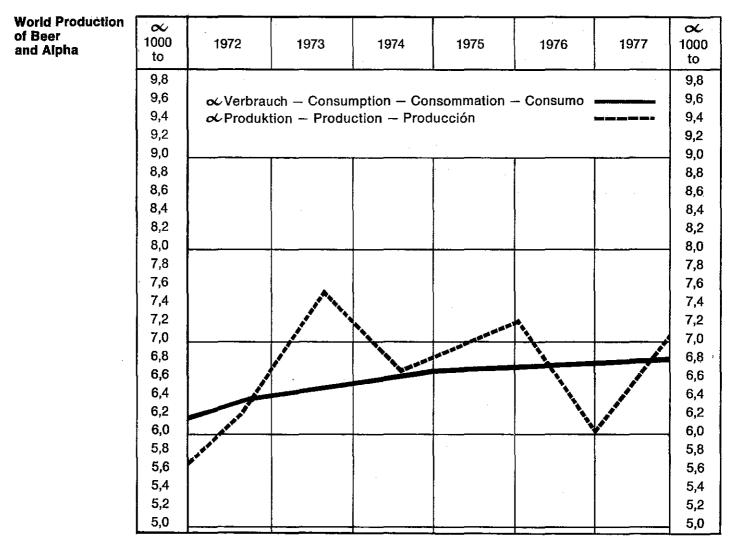


1977 saw alpha values representing only the average for the last 10 years. The range between the lowest and highest values was unusually large. Owing to the fact that in Europe the cold winter weather was very late, the deterioration of alpha acids started unusually early and proceeded rapidly. As early as November, the values were about 8% relative below those obtained immediately after harvesting.

Bitter Values 1977 Crop

· · ·	1976				1977		
Variety	Total Resin Content	α	% of total resins	Total Resin Content	α	% of total resins	
Hallertau Aroma Hallertau Northern Brewer Hallertau Brewers Gold Spalt Tettnang Hersbruck Saaz Alsace / Strisselspalt Jugoslav. Styria (Golding) Belgian Northern Brewer Belgian Brewers Gold Polish Lublin US-Yakima	12,1 15,0 12,4 11,9 12,1 13,0 9,8 16,2 12,1 17,8 17,0 12,6 15,8	3,9 6,6 5,2 3,0 4,2 5,3 4,9 7,3 4,9 7,3 4,5	32,2 44,0 41,9 33,1 32,3 28,6 32,7 38,0 50,0 42,9 33,3 41,1	13,5 17,7 14,8 13,7 12,8 14,3 12,0 14,0 12,7 17,5 12,5 14,6 16,8	4,9 8,6 5,1 4,0 5,9 5,4 5,2 5,4 5,2 6,9	36,3 48,6 43,9 37,2 37,5 35,0 32,5 35,7 42,5 48,0 42,4 35,6 41,4	

The figures in the above table refer to the values per Oct./Nov. 1977, as is, α evaluated conductometrically. Therefore, they cannot be used as a basis for the evaluation of supplies in the later course of the season.



For the determination of Alpha production following classification of hops has been maintained:

Group A) Choicest Aroma Hops (Saaz, Tettnang, Spalt)

Group B) Aroma Hops (Hallertau mittelfrueh, Hersbruck, Hüller, Strisselspalt, Saale, Lublin, Golding, Fuggle, Cascade and others)

- Group C) Hops with no influence on the World Market (Eastern Europe, England, Spain, Africa, Asia and other countries)
- Group D) Bitter Value Hops (Northern Brewer, Brewers Gold, Cluster, Bullion, Pride of Ringwood and others)

		197	6			197	7	
Hop Group	% of World Crop	Crop metr. tons	α Ø	α metr. tons	% of World Crop	Crop metr. tons	a Ø	α metr. tons
A B C D	12 22 29 37	12.609.8 23.951,9 30.988,5 39.809,4	3,05 4,24 6,10 6,84	385,05 1.016,10 1.889,04 2.722,07	12 24 25 39	14.001,15 27.614,85 29.873,90 45.311,10	4,03 4,93 5,82 7,45	563,67 1.362,72 1.739,58 3.374,36
Total	100	107.359,6	5,60	6.012,26	100	116.801,00	6,03	7.040,33

The average rate of 8.5 gm alpha per hectolitre of beer throughout the world is, according to the latest calculations, no longer applicable. Since savings are effected step by step, the following alpha rates were assumed: 8.4 g/hl for 1975, 8.2 for 1976 and only **8.0 gm alpha** acid per hectolitre of beer for 1977.

1974	770.95 mill. hl×8.5	= 6,553.1 t of α	1976 825.71 mill. hl × 8.2	= 6,770.8 t of α
	Production	= 6,631.1 t of α	Production	= 6,012.3 t of α
	Surplus	= 78.0 t of α	Deficit	= 758.5 t of α
1975	802.41 mill. hl × 8.4 Production Surplus	= 6,740.2 t of α = 7,234.0 t of α = 493.8 t of α	1977 848.37 mill. hl × 8.0 Production Surplus	$\begin{array}{rl} = & 6,787.0 \ t \ of \ \alpha \\ = & 7,040.3 \ t \ of \ \alpha \\ = & 253.3 \ t \ of \ \alpha \end{array}$

A comparison between	1976 and 1977 reveals	the following pic	ture:
World	1976	1977	Difference
Cultivation area ha.	78,197	78,618	+ 421 = 0.5%
Hop crop t.	107,533	116,801	+ 9,268 = 8.5 %
Alpha production t.	6,012.3	7,040.3	+ 1,028 = 17.0 %
Beer production mill. hl	825,705	848,369	+ 22,664 = 2.7 %

In July, 1977, Spain made official application in Brussels to join the Community.

On 29. 8. 1977, Sweden left the European Monetary Union, the Swedish Crown being devalued by 10% at the same time. Denmark and Norway also decided to devalue their respective currencies by 5% each, and Finland followed suit with a 3% devaluation.

With the elimination of customs duty that came into force on 1.7.1977, an objective, set twenty years previously, namely the creation of a large free trade zone in Europe, (EEC and EFTA) was finally realized. Sixteen countries belong to this zone.

With effect from 1. 7. 1977, the **Regulation (EEC) No. 1170/77 issued by the Council on 17. 5. 1977** to change the Regulation (EEC) No. 1696/71 governing the Common Market Organization for Hops, came into force. As a result, a number of supplementary regulations and implementation provisions became necessary.

Regulation (EEC) No. 1516/77 issued by the Commission and dated 6. 7. 1977 on changes to the Regulation (EEC) No. 776/73 on the registration of contracts and the communication of information in the hop sector.

Regulation (EEC) No. 1517/77 issued by the Commission and dated 6. 7. 1977 dealing with the establishment of the list of variety groups for the cultivation of hops in the Community.

Regulation (EEC) No. 1784/77 issued by the Council and dated 19. 7. 1977 dealing with the certification of hops.

Regulation (EEC) No. 2253/77 issued by the Council and dated 11. 11. 1977 dealing with structural measures in the hop sector.

Regulation (EEC) No. 2254/77 issued by the Council and dated 11. 11. 1977 dealing with amendments to the Regulation (EEC) No. 879/73 on the granting of aids on the part of the member states to the recognized hop producers groups, and payment of these aids.

Regulation (EEC) No. 2564/77 issued by the Commission and dated 22. 11. 1977 to amend the Regulation (EEC) No. 1351/72 dealing with the recognition of producers groups in the hop sector.

In addition, in **Regulation (EEC) No. 1363/77 issued by the Council and dated 20. 6. 1977,** the aids to be paid to hop producers for the 1976 crop on a pro ha. basis, were established as follows:

200 Acc. Un.: Brewers Gold, Target, Keyworth's Midseason	400 Acc. Un.: Hallertau, Bramling Cross
300 Acc. Un.: Northern Brewer, Hersbruck, Hüller, Spalt, Tettnang, Progress, WGV	550 Acc. Un.: Record, Fuggles, Tutsham, Saaz, Strisselspalt, Star, Saxon, Burgundy
1 Acc. Un	. = DM 3.48

New acreage planted in 1976 will be excluded from these aids.

The Regulation (EEC) No. 708/78 issued by the Council and dated 4.4. 1978 on the establishment of the list of areas, in which the production aid for hops from the 1978 crop is to be granted only to recognized producers groups, gives the following areas: Bavaria, Baden-Wuerttemberg, Rhineland-Palatinate and Ireland. EUROPEAN

(EC)

By means of **Regulation (EEC) No. 853/78 issued by the Council and dated 24. 4. 1978,** dealing with the payment of aids to hop growers for the 1977 crop, these aids were fixed as follows:

Aroma hops	375	Acc.	Un.
Bitter hops	285	Acc.	Un.
Others	500	Acc.	Un.
1 Acc. Un. =	DM (3.412	

New acreage planted in 1977 will be excluded from these aids. In the Federal Republic of Germany and Ireland, the farmers are to receive the producer aids directly for the last time.

The variety groups were defined by means of **Regulation (EEC) No. 891/78 issued by the Commission and dated 28. 4. 1978** as follows:

Aroma hops: Hallertau mittelfrüh, Hersbruck late, Hüller, Spalt, Tettnang, Progress, Fuggles, Golding, WGV, Tutsham, Saaz, Strisselspalt, Burgundy late, Star, Bramling Cross and Challenger.

Bitter hops: Northern Brewer, Brewers Gold, Bullion, Target, Keyworth's Midseason, Northdown.

Others: Record, Viking, Saxon, Perle, Kent.

As a supplement to the Regulation (EEC) No. 1784/77 issued by the Council and dated 19. 7. 1977, the **Regulation (EEC) No. 890/78 issued by the Commission and dated 28. 4. 1978** and dealing with details of certification was adopted for implementation.

Below, a summary of the most important amendments:

Certification — All the hops produced within the Community and also all the products manufactured from these hops are subject to an official compulsary certification procedure. For hops and hop products from non-member countries, an appropriate certificate must be produced. The certificate must, in the case of hops, contain at least the following:

Place, or places, of production, year of the harvest and variety.

The German law on hop origin passed in the year 1929, is thus outdated.

In the case of hop products, the following points must also be included:

Identification of the goods, reference number of the certification, nett weight and place and date of processing.

This compulsory certification requirement does not apply to:

- a) Hops grown by a brewery for its own use,
 - b) Brewery owned hops processed for account of this brewery and destined for its own use,
- c) isomerized extracts.

The certification requirement comes into force on 1.8. 1978.

Producers groups — For recognition as a producers group, its attributions and position must be laid down in writing. This also includes the quantities the growers themselves may sell, the regulations for such sales, and the conditions, under which the producers group is entitled to employ the aids granted for the purpose of stabilizing the market.

Cultivation stop — Hop cultivation areas in the European Community may not be extended until 31. 12. 1979. A hop producers group can be considered, however, as a single producer.

Changes in varieties and grubbing — Aids may be granted with respect to effecting a change in the varieties cultivated, i.e. to promote more easily marketable varieties. Admittedly, the acreage under cultivation after the change must be at least 40 % smaller than that for which aids were applied for. By granting grubbing premiums of up to 1,800 Acc. Un. (= DM 6,140.—) per ha, a further contribution is being made to stabilize the hop market.

. . .

During the 1977 growing period, the weather was, by and large favourable. Although, in general, it was too dry, cold and windy up until the beginning of June, it then became warm and frequent thundery rain promoted growth. At the beginning of July, hops in all regions had reached the height of the trellises and had developed plenty of laterals. Diseases and pests were not so frequent, and were dealt with in good time. In the Hallertau, less damage was caused by wilt than in earlier years.

Some 45% of the **Tettnang** acreage was hit by a severe **hailstorm** on 12. 8. 1977. In **Hersbruck**, too, hailstones caused a loss of some 500 ztr. (25 tonnes) after the crop had already been estimated.

The medium-sized cones had a bitter content which about equalled the average over the last ten years.

The crop estimate, carried out as usual at the end of August, and the official weighingup on 3. 3. 1978, revealed the following figures:

	Estimate		Weighed o	on 3. 3. 1978
	Ztr.	Tonnes	Ztr.	Tonnes
Hallertau	549.000	27.450	645.712	32.285,60
Jura	21.500	1.075	21.547	1.077,35
Spalt	31.000	1.550	28.905	1.445,25
Hersbruck	8.800	440	8.321	416,05
Tettnang	32.500	1.625	33.606	1.680,30
remaining districts	700	35	645	32,25
Total	643.500	32.175	738.736	36.936,80

This is the biggest hop harvest since 1973. Of decisive importance were the very high yields of Northern Brewer (45 ztr. or 2.25 tonnes per ha.), while the aroma varieties produced only average yields.

Since the Hallertau Cooperative announced on 3. 9. 1977, that it would take up all varieties, paying in advance DM 100.— per 50 kg, with a probable additional payment later, the lower price limit for the 1977 crop was established. Business was immediately brisk and many breweries decided to make large purchases for stocks in the form of extracts and pellets. Information as to the quantities actually taken up by the Cooperative remain unclear; estimates put the amounts involved at between 70 and 100,000 ztr. (3,500 to 5,000 tonnes). Bitter hops were in particularly great demand.

Already by the beginning of October, a narrowing of the supply on the market became noticeable, which initially led to some slight price increases. The development of prices paid to the farmers is represented below.

Variety	7. 9 .	12. 9	16. 9.	26. 9.	3. 10.	10. 10.	17. 10.	24. 10.	27. 10.	10.11.
Hallertau Aroma Hallert. N. Brewer Hallert. Br. Gold	130,—	120,—	120,		120,	120,— 130/140,— 120,—	150,—	130,— 160,— 120,—	200,—	220, 250, 250,
Spalt Tettnang Hersbruck	180,—	150.—	140,—	130,—	130,—	140/150,— 150,— 120,—	150,—		250,—	300,—

Above quotations in DM per 50 kg ex producer's premises, excluding VAT and packing materials.

By the middle of November, Spalt and Tettnang were reported to have been cleared, while the Jura area had been already sold out by beginning of October.

Events on the Nuremberg Market clearly reveal the hectic activity of business in the season just ended. Even before the start of harvesting, significant transactions in hops of the 1977 crop were being made via the Nuremberg Market.

On 27. 8. 1977, the Hallertau Cooperative authorized the growers to sell their 1977 hops themselves. The market immediately reacted with a rapid drop in prices, which was oriented to the "takeover price" of the Cooperative for non-contractual hops.

Purchase from Farmers

· • . :

FED. REP. of GERMANY Growth 1977

Crop Estimate

Nuremberg Market

Variety	1.—20. 8. 77	29. 826. 10.	28. 10.—20. 11.	22. 11. 77— 15. 1. 78	17. 1.—23. 4. 78
Hailertau Aroma	255/265,—	155/165,—	195/245,	210,—	240/278,—
Hailertau N. Brewer	250/260,—	160/175,—	255/293,	270/278,—	278/308,—
Hailertau Brewers Gold	220/230,—	140/175,—	248/278,	250/258,—	255/275,—
Spalt	325,—	175/210,—	350,—	280,	280/290,—
Tettnang	300,—	170/210,—	315,—	270,	270/285,—

For the sake of clarity, the evolution of the 1977/78 market has, in the following table, been divided up into various sections, in which the prices were in the ranges indicated, with the usual fluctuations.

The above quotations were in DM per 50 kg goods, packed ex-stock, excluding VAT and packing materials.

In the case of foreign hops, a considerable turnover was achieved, in the main with Belgian Northern Brewer hops, while trading in other varieties was only sporadic.

In the season just ended, the market-regulating function of the Nuremberg Market came into full effect.

Acreage

· ·

For 1977, the hop acreage under cultivation is made up as follows:

	1975	1977					
Growing Region	Total Acreage ha	Existing Acreage ha	New Plantings ha	Total Acreage ha			
Hallertau Jura Spalt Hersbruck Tettnang other regions	16.911 491 1.089 336 1.351 33	16.078 531 922 243 1.221 23	212 9 10 1 —	16.290 540 932 244 1.221 23			
Federal Republic	20.211	19.018	232	19.250			

In 1975, the total area of hops under cultivation was the largest since the war. Since then, it has decreased by a total of 961 ha.; in the Hallertau by 621 ha. In the small Wuerttemberg region, the last hop garden has now disappeared (1 ha).

In 1976/77, grubbing was particularly extensive in Hersbruck (\rightarrow 14.4%) and Spalt (\rightarrow 6.8%). It is to be feared that these two areas are becoming of little interest for the world market. Only the Jura growing region adjacent to the Hallertau, showed a slight expansion of the area under cultivation.

Cultivation of Varieties

The varieties cultivated in 1977 may be broken down as shown in the following table:

Growing Region	Hallertau mittelfrüh ha	Spalt ha	Hersbruck late ha	Tettnang ha	Hūller ha	Northern Brewer ha	Brewers Gold ha	Record, ohters ha
Hallertau Jura Spalt Hersbruck Tettnang	3.043 284 533 118 285	14 349 	2.792 80 1 99 8	1 927	1.640 37 14 6	6.067 49 6 17	2.295 88 27 7 	438 2 2
Total	4.263	364	2.980	928	1.693	6.139	2.417	442

10

In the ratio of aroma to bitter hops, only a slight change occurred.

· ·		1974	1975	1976	1977	
Federal Republic of Germany:	Aroma hops Bitter hops	59 % 41 %	56 % 44 %	54 % 46 %	53 % 47 %	
Hallertau:	Aroma hops Bitter hops	52% 48%	49 % 51 %	46 % 54 %	46% 54%	

In the Hallertau, the Mittelfrüh (Medium Early) variety dropped by a further 261 ha (8%). As a replacement for this endangered variety, the German Association of Hop Research was able to secure variety protection for two new breeds. In both cases, the hops are medium early aroma varieties. However, the intention is to propagate only the new variety "Perle".

The dry summer of 1976 was followed by an unusually wet winter and a cold spring. Not until the warmer weather had set in, from July onwards, were the hops able to make up their retarded growth, and generous precipitations made it appear likely that an average crop might be expected after all. The weather conditions were such that **aphis** appeared in particularly large numbers, but fortunately, were successfully dealt with. Despite this, however, the crop did not come up to expectations; on the contrary, not only the quantity, but also the bitter contents were disappointing.

The variety Wye Target, which is being cultivated in greatly increasing quantities, mainly in Kent, and also the variety Wye Northdown, produced consistently high alpha values.

As a result of the weak yields, the contracts with the breweries could not be met in full, so that the free hops available only in small quantities, were quickly bought up. The remaining demand had to be met by imported hops.

The acreage under cultivation remained virtually unchanged compared with 1976, and the trend towards more bitter hops was maintained.

County	Golding ha	W.G.V. ha	Fuggles ha	Bramling Cross ha	Northern Brewer ha	Bullion ha	North- down ha	Chal- lenger ha	Target ha	other varieties ha
Kent	276	298	66	437	37	136	158	162	863	465
Hampshire, Surrey	1		2	—	36	7	112	43	<u> </u>	3
Sussex	2	2	40	26	6	32	20	29	67	32
Herefordshire	88	<u> </u>	448	_	162	79	389	319	_	7
Worcestershire	79	—	71	_	75	55	148	98		3
Brewer Growers	32	25	1	48	58	107	70	52	59	92
Total	478	325	628	511	374	416	897	703	989	602

A particularly marked decline in the cultivation of the aroma varieties Bramling Cross (- 95 ha) and Fuggles (- 49 ha), was observed, but also Bullions dropped by 54 ha and Northern Brewer by 37 ha. In comparison, considerable increases were achieved by the new breeds Target (64 ha), Northdown (49 ha), Challenger (48 ha) and Wye Saxon (71 ha). These latter are mostly hops with a high bitter content. However, Northdown and Challenger are both susceptible to wilt and this is the reason why the hop farmers are hesitating to cultivate these varieties in even larger quantities.

A very cool spring with local night frosts inhibited the development of the hops in <u>ALSACE</u>. Plentiful rain during the summer stimulated growth, in particular of Northern Brewer. However, it also, in part, delayed flowering and the formation of cones. Owing to the weather, downy mildew was considerably in evidence and a late attack of aphis posed some problems.

Cultivation of Varieties

FRANCE

The quality of the 1977 crop was excellent (95% Class I), and the bitter value of all varieties was gratifyingly high. Some 75% of the hops harvested was sold on the basis of advance contracts; the remaining non-contractual (free) hops were quickly taken up on the market.

In **BURGUNDY**, too, where 99% of the crop was under contract, non-contractual hops were sold without any difficulty.

The spring was also too cool and wet in **FLANDERS.** The growth of the plants was delayed and by mid-May the variety Brewers Gold had only just attained half the height of the trellises. Diseases and pests were dealt with successfully and in good time:

The weather conditions, which were mainly unfavourable for the most grown variety, Brewers Gold, had a negative effect on the crop. With respect to their bittering content, too, the hops were weaker than in the previous year.

The percentage of Flanders hops under contract was 13 %. In view of the large German harvest, and the prices on the German market, interest in Flanders hops was initially only slight.

As the following table shows, prices had to be matched to those achieved in Hallertau. The **market prices** per 50 kg, prime costs ex producer's premises, developed as follows:

					24	
Variety	1. 9.	15. 9.	1. 10.	15. 10.	1. 11 .	15. 11. 77
Northern Brewer FF Brewers Gold FF		230,— 200,—	250,— 170,—	300,— 200,—	450,— 400,—	500,— 400,—

By the end of March, 1978, the unsold hops were estimated at 420 ztr. (21 tonnes) of Brewers Gold and 80 ztr. (4 tonnes) of Northern Brewer.

Reports indicate that many hop farmers will stop cultivating hops if no improvement in market prices is forthcoming in 1978.

· · **,**

Cultivation of

· · · ·

Varieties

Compared with 1976, the hop acreage dropped by 67 ha (6.4%). The varieties cultivated are shown below:

Growing Region	Strissel- spalt ha	Northern Brewer ha	Brewe rs Gold ha	Record ha	Burgundy Hallertau ha
Alsace Flanders Burgundy	291 	56 97 7	211 201 45	45	 1 10
Total	291	160	457	45	11

Despite improved yields in 1977, the variety Record continued to lose ground. An increase was seen only in the case of Brewers Gold.

·······

Hop Market

In consequence of the measures effected by the EC, plans to support hop cultivation on a national basis have become void. The French hops industry now has to adapt itself to the new requirements that come into force on 1.8. 1978

• •

BELGIUM

12

The 1976/77 winter was mild and very wet. During the growing period, the temperatures were usually below average and the rainy weather persisted. Intensive counter-measures were needed against downy mildew and aphis. The generally unfavourable weather retarded the growth of the hops so that **picking** was delayed. During harvesting, the weather was warm and dry.

The **quality** of the hops was about on a par with that of the previous year, with only Brewers Gold having a very low alpha content as compared with 1976. In Poperinge, 95% of the crop was adjuged to be Class I, and in Aalst, 75%. The deterioration of the bittering substances began early and proceeded rapidly.

In consequence of the late harvest, buying was also delayed. The prices had to be aligned to those achieved in the Hallertau. Already by the middle of October, the small area of Aalst was cleared while Poperinge was not sold out until the end of February, 1978. As a result, the hop farmers in this area were able to profit from the increase in prices in Germany.

The price profile was not uniform and the following table is intended merely to show the general trend (per 50 kg ex producer's stocks, excluding packing):

Variety	15. 9. 77	1.10	15. 10.	1.11.	1. 2. 78	
Northern Brewer Brewers Gold Hallertau	 1500/1750,— 1000/1500,— 2000,—	1000,	2000, 1250, 2250/2500,		3250,—	

To the same extent that German bitter hops became scarcer and more expensive, larger lots could be exported, with the result that the Belgian hop crop was finally sold out completely.

The fact that producer prices were again unsatisfactory suggests that a stronger reduction in the cultivation of hops may be expected for 1978.

On a cultivated area that was virtually unchanged compared with 1976, a marked change in the varieties cultivated was observed only in the case of Brewers Gold, which increased by some 31 ha. The aroma varieties, on the other hand, and also Northern Brewer, were reduced somewhat.

Growing Region	Northern Brewer ha	Brewers Gold ha	Hallertau ha	Record ha	Fuggles ha	Saaz ha	other varieties ha
Aalst-Asse Poperinge Vodelée	78 285 5	30 346 6	76 46 	51 6 —		17 4	2 15, 4
Total	368	382	122	57	11	21	21

Although the weather up to the end of May was not favourable for hops, and higher temperatures were not measured until the end of June, the hop crop in the County of **<u>KILKENNY</u>** was a good 30% larger than that of the previous year. Admittedly, the lack of sunshine in August and September did have a negative effect on the alpha content of the hops. This was particularly so in the case of the varieties Bullion and Fuggles.

The varieties cultivated remained unchanged as compared with 1976, with the exception of a newly planted area of 3 ha of Northern Brewer, which resulted in an increase of the acreage under cultivation to 66 ha. which yielded a crop of 84 tonnes. In accordance with the contracts they had concluded, the brewers took up the entire production.

It is intended, after the 1978 crop, to replace the 16 ha presently grown with Fuggles, by the bitter varieties Northdown and Northern Brewer. The area under cultivation will, however, remain unchanged.

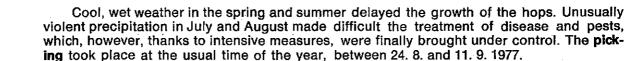
Cultivation of Varieties

Development

Market

IRELAND





The **quality** was equal to the average over many years. The 1977 crop has reached with 12,212 tonnes a record result. Correspondingly large was the percentage of hops exported, namely 54.5 % of the hop production. As a result, no hops were imported. For 1978, an increase in hop production of 4.8 % compared with 1977 is planned.

JUGOSLAVIA

SLOVENIA. Despite the fact that, in part, the weather conditions were unfavourable, in particular a dry period in May, the cultivation area, reduced by some 114 ha., yielded a considerably better result than in 1976. In consequence of retarded growth, the hops were late to ripen, so that **picking**, too, started about a week later than usual. The result was a better **quality** (96 % Class I) and some 15 % higher alpha content than in the previous year.

While cultivation of the traditional variety, Golding, fell by some 253 ha., the area covered by the variety Super Styrian increased by 139 ha. No expansion of the area under cultivation is planned for 1978. About 90 % of the 1978 crop is already under contract.

BACKA: On the whole, the hops in this area had favourable weather for growing. From the end of June, warm weather predominated and frequent, evenly distributed rain fell. **Harvesting** began with a delay of one week, which had a beneficial effect on the ripening of the hops.

The **quality** of the 1977 crop was better than that of the last two years, namely 79% Class I and 20% Class II. Only the well-known aroma variety Backa is cultivated. On a cultivated acreage reduced by some 72 ha. as compared with the preceding year, virtually the same quantity of hops was harvested as in 1976. As a result, hops again became available for the export market. Some 40% of the crop was exported.

POLAND

h. . . .

· · · · ·

· · ·

Up until the beginning of June, the weather was predominantly cool. Ample rain during the whole of the growing period ensured adequate moisture in the ground. **Flowering** was luxuriant and held out promise of a large crop. Shortly before picking was about to start, **storms** and violent rains caused a great deal of damage in the hop gardens. In addition vigorous measures had to be adopted against downy mildew and aphids. As a result of the poor weather, the harvest took longer than usual to complete. Some 60% of the hops are picked by machines.

Quality. Although the bittering content of the 1977 crop was gratifyingly high, only 14.5% of the hops could be graded as Class I and 51.6% as Class II; this was due to the damage caused by the storms. The entire crop was sold.

The area under cultivation was given as to consist of 1,750 ha of the variety Lublin and 579 ha of the variety Pulawy. The Pulawy hops have a somewhat higher alpha content than that of Lublin. In comparison with 1976, the area under cultivation increased by about 159 ha, but the crop was smaller. No changes in hop cultivation are planned.

GERMAN DEMOCRATIC REPUBLIC

The growth of the hops was influenced up until the beginning of June by dry, generally cool and changing weather. Warm, sunny conditions in June/July then favoured flowering and the formation of cones. In the months so important for the development of the hops, adequate rain fell. Diseases and pests occurred only locally and were quickly brought under control by the adoption of early countermeasures.

The **quality** of the 1977 crop was above the original expectations. 52% of the hops were of Class I and II, the bittering content attained almost the high values of the previous year.

14

For the areas under cultivation, the following information is available:

Growing Region	Acreage	Yield	Crop
	ha	to/ha	to
Halle/Magdeburg	1.009	1,33	1.343
Erfurt	474	1,41	669
Dresden/Leipzig	658	1,33	878
Gera/Karl-Marx-Stadt	60	1,03	62
Total	2.201	1,34	2.952

No changes are planned for 1978.

· . . .

While there is a lack of new information as to the growing regions and acreage under cultivation, and as to the varieties and yields, the 1977 crop is said to have been some 11,000 tonnes. The average alpha content is given as 4.8%. Since domestic hop production is not sufficient to meet requirements, reliance has to be placed on imports. In the main, bitter hops and the products obtained from such are imported.

It is reported that the area of 501 ha. under cultivation yielded a good crop of some 400 tonnes of hops. The variety Brewers Gold has proved to be the best suited for cultivation. However, about a half of the domestic requirements had to be met by imports.

During the whole of the growing period, weather conditions were very unfavourable. Rainfall was continuous and it was too cold. **Flowers** were scarce and the cones were unable to ripen, despite the late start to the harvest. The consequence was that the bittering value of the 1977 crop remained considerably below normal values. Both in quantity and **quality**, it was the poorest crop since 1971.

The main variety under cultivation, H-3, tolerated the unfavourable weather least well. The yield per ha. for this variety was more than 30% below that of the previous year. The H-7 variety, on the other hand, showed no losses. As a consequence of the small crop it was possible to market all stocks of hops and extract from earlier years.

The marked decrease in area under cultivation in the Cantabrian region is due to its partial incorporation into the León region.

Broken down into varieties cultivated, the crop quantities and their percentages are represented in the table below.

Varieties	H3	H—7	Strissel- spalt	Hallertau	other varieties
Crop/tonnes	1.191,3	795,3	44,4	14,2	1,9
= % of crop	58,2	38,8	2,2	0,7	0,1

In this country, unfavourable weather conditions were identical to those in neighbouring Spain, and led to the poorest crop in 15 years. The alpha content of the hops was also below normal values.

The area under cultivation remained unchanged,

Braga:118 ha. giving a crop of 237 tonnesBraganca:89 ha. giving a crop of 133 tonnes.

98% of the hops were graded Class I, and marketing the 1977 crop posed no problems.

SPAIN

HUNGARY

SOVIET UNION

ÁUSTRIA	In the <u>MÜHLVIERTEL (UPPER AUSTRIA)</u> growing proceeded under normal to very fa- vourable conditions. Thus, on a slightly larger area under cultivation, namely 54.5 ha., the gratifyingly large crop of 87 tonnes of hops was harvested. 97 % of the crop was Class I. With respect to the alpha content, too, — on average 7 % — the crop result was very good.
	Malling and Golding continue to be the main varieties grown. Up to 1980, 80 tonnes of hops each year are already under advanced contract.
	Hop cultivation in STYRIA covers an area of some 65 ha. which yielded 82 tonnes of hops. The crop was taken up by the brewers on the basis of existing contracts.
	Austrian hop production covers some 10% of the requirements of the domestic brew- eries.
GREECE	The region <u>IOANNINA</u> produced 21.7 tonnes of hops on a growing area of 32 ha. Only the variety Brewers Gold is cultivated and very high alpha values were obtained.
	and a second second Second second
SWITZERLAND	Both the area under cultivation (13.2 ha) and the varieties grown, remained completely unchanged. Thanks to the favourable weather and the absence of disease and damage due to hail, a crop of 25 tonnes, all of Class I hops was harvested. Its sale is ensured by contracts with the brewing industry.
USA Growth	The shortage of water feared in the spring of 1977 for the West Coast, did not material- ize. As a precautionary measure, however, some 74 ha. of hop acreage in the Yakima valley were left idle since it would have become a problem to supply adequate amounts of water. In addition, the planned changeover to English varieties on an area of cultivation of 117 ha. was postponed until the spring of 1978.
	During the flowering period the weather was excellent. As a result of a very hot August, the cones remained small, so that the high yields per ha. obtained in the previous year were not repeated. Only in OREGON was a better crop than 1976 harvested.
	In its quality , the 1977 crop matched the average over many years. Thanks to the uni- formly mild climate and the reliable supply of water secured by means of irrigation, fluctua- tions in quality of the crops are much smaller than in Europe.
Market Development	The hop market began under the influence of the surplus of hops in Europe and a do- mestic crop some 5% smaller than the preceding year. Estimates put the quantity of non- contractual hops at less than 10,000 bales (1 bale = $200 \text{ lbs} = 90/91 \text{ kg}$),which is a very small amount.
	Until about the middle of October, the market remained relatively quiet. By the middle of November, the stocks in Washington had already been reduced to less than 2,000 bales, while prices increased markedly. At the beginning of November the hops of the 1977 crop brought into the Reserve Pool were being sold at 80 cents per lb plus premium. This price applied to all varieties.
	For Yakima Clusters, the price development was as shown below:
	1. 9. 15. 9. 1. 10. 15. 10. 1. 11. 15. 11. 1. 12. 15. 12.
	1.9. 15.9. 1.10. 15.10. 1.11. 15.11. 1.12. 15.12. \$,70,70,55,80,80,80,80/82
	per lb (0.45359 kg), prime cost plus premium.
16	In January of 1978, the price dropped to 70 cents a lb. By the end of February, some 1,200 bales of Yakima Clusters from the 1977 crop were still in the hands of the farmers, and were fetching 75 cents a lb plus premium. The Reserve Pool contained only hops from the 74-76 crops.

On the occasion of the usual meeting of the Hop Administrative Committee held in January, 1978 in Portland/Oregon, the sales quota for 1978 was again set at 100 % of the basic quota. During the discussion on contract prices it was shown that the farmers were prepared to conclude contracts up until 1980. On account of the general increase in costs, however, considerable reluctance was shown with respect to the subsequent crops. In addition, from 1979/80 onwards a balanced hop market is expected again.

At the present time, the **contract prices** are as shown below (per lb = 0.45359 kg, prime costs, excluding premium):

Varieties			1978	1979	1980	1981	1982
Clusters	Yakima Idaho	**	—,75 —,75	—,80 —,80	,85 ,85	,87 ,87	,88 ,88
Cascade	Yakima Oregon	\$	—,75 —	—,75 1,05	—,80 1,05	—,85 1,05	—,86 1,05
Bullion	Yakima Oregon	\$\$ \$\$	—,87 —	,90 ,96	—,91 —,97	—,93 —,98	 1,
Fuggles	Oregon	\$			1,32	1,35	1,37

Premiums are granted to the farmers for low leaf and stem content and also, in many cases, for Clusters having an alpha content of more than 8%.

The percentage of coming crops under contract is estimated as follows:

1978	1979	1980	1981
95%	90%	75%	45%

In 1977, the area under cultivation in the USA dropped by only somewhat more than 1% as compared with the previous year.

Variety	Washington ha	Oregon ha	ldaho ha	California ha
Clusters	6.601	55	535	609
Fuggles		872	· _ ·	
Cascade	1.100	369	248	-
Bullion	337	538	I —	_
Brewers Gold	43	291		
Talisman		37	316	
Comet	234	2	1	2
others	71	56	79	-
Total	8.386	2.220	1.179	611

More and more attention is being paid to the question of the varieties under cultivation. Here, too, the trend towards the bitter hops can be recognized. Thus, the area covered by Bullion and Brewers Gold has increased, while that allocated to Clusters, Fuggles and Cascades is on the decrease. In the case of newly developed varieties, too, the picture is the same. There is no doubt that in the Yakima valley with its fertile soil, favourable climatic condition and a good irrigation system, conditions for the cultivation of hop varieties rich in bitter substances are better than those found in Europe.

In the USA there are only about 150 hop farmers. As a result of the prevailing Market Regulation, newcomers are virtually debarred from hop growing, since they possess no base allotment. Consequently, they have to buy free producer quotas from other farmers. The large size of hop farms allow a highly rationalized farming and thus lower producer costs.

The growth of the hops in 1977 proceeded under normal conditions. Local attacks of downy mildew due to damp, was successfully dealt with.

With respect to quantity, the 1977 crop was better than that of the previous year by a good 22%. Although the alpha content of the English varieties was somewhat higher than in 1976, the **quality** in general was adjuged to be only average. The entire crop was taken up by the brewing industry.

Varieties planted

.

CANADA

No changes were to be observed in the cultivation of varieties nor are any planned for the near future.

ARGENTINA

Hop cultivation was little changed and was broken down as follows:

Growing region	Acreage ha	Crop to
Chubut Neuquén Rio Negro	40 30 270	40 20 200
Total	340	260

During the growing period 1976/77, generally favourable weather conditions prevailed, and these lasted throughout harvesting, too. Towards the end of the summer, a slight attack of red spider hat to be fought off, but no damage ensued.

For the greater part, the crop was harvested by machines. For manual picking adequate numbers of pickers were available. 50 % of the hops were of Class I and 35 % Class II. The hops were weaker in bittering content than in the previous year. Part of the crop was supplied to the breweries in the form of pellets. The entire 1977 production was taken up by the brewing industry.

TURKEY For the region of **<u>BILECIK</u>**, the area under cultivation was given as 304 ha., of which 274 ha. were covered by Brewers Gold and 30 ha. by late Clusters. On account of the dry summer, irrigation of the hop gardens posed problems. The control of diseases and pests was undertaken by the Ministry of Agriculture.

Ficking was again done by hand. The breweries in the country are obliged to buy up all the hops produced, no difference in price being observed for different varieties or qualities. The 1977 crop was large enough to cover domestic requirements, so that no imports were necessary.

Cultivation trials are being carried out with Strisselspalt hops.

INDIA

Great efforts are being made to promote hop cultivation. According to plan, in some three years, domestic hop requirements should be covered by home-produced hops.

In the State of Jammu & Cashmir, the area under cultivation is already 39 ha., which yielded a crop of 76.6 tonnes of hops. With the exception of the early Clusters, all other varieties produce two crops per year. Talisman, Comet, Clusters, Ringwood Special, but also other aroma hops are cultivated. Both crops had gratifyingly high alpha values.

n de la tradición de la composition no composition de la composition de la composition de la composition de la no composition de la c

1978 Crop

From the Southern Hemisphere, where the hop crop is harvested in February/March, the following information is available:

On an unchanged cultivation area, some 250 tonnes of hops with the high average alpha **ARGENTINA** content of 5.5% were harvested. The entire crop was taken up by the breweries.

The area under cultivation in <u>VICTORIA</u> remained unchanged at 442 ha., and produced a crop of 598 tonnes of hops. In <u>TASMANIA</u> the area dropped somewhat owing to the fact that a number of small hop farmers had given up growing the plant. On the remaining 572 ha 1,215 tonnes were harvested. Thus, the 1978 yield was some 15% lower than the 1977 crop. The entire crop was sold.

The 1978 crop is said to amount to about 500 tonnes. Since only the domestic market is **NEW ZEALAND** supplied, this result is of no interest for the world market. A home-bred variety, rich in bittering substances, named "Supreme" is cultivated, the alpha content of which is said to attain as much as 13 %.

In Europe, cold winter weather set in at a very late stage and lasted until spring had already started. As a result, the spring work in the hop gardens was not finished until later than in a normal year. In particular the month of May, which was both too cold and wet, with night temperatures close to zero degree Celsius, retarded the growth of the vines. As a result of the wet soil, working in the hop gardens was made very much more difficult and, in some cases, even impossible. Not until the last days of the month did a reversal of the poor weather occur, so that the retardation in the development of the hops might yet be overcome.

FEDERAL REPUBLIC OF GERMANY. It is expected that in the Hallertau, some 1,200 ha. of cultivation area will be grubbed and in the remaining hop-growing regions some 300 ha. In addition, in 1978, approximately 400 ha. will be out of production due to changes in the varieties cultivated. Aroma varieties are most strongly affected by clearing (some 58 %), so that in the case of these hops, a reduced supply is to be expected. Some 460,000 ztr. (23,000 tonnes) of hops of the new crop are under contract.

ENGLAND. The area under cultivation in 1978 is reduced to some 5,879 ha. 85% of the expected crop is under advanced contract.

FRANCE. Up to the middle of April, 1978, 65 ha. Strisselspalt and 26 ha. Brewers Gold and Record were registered for grubbing. Since Strisselspalt is cultivated only in Alsace, the reduction in hop cultivation is particularly marked in this region.

<u>USA.</u> In comparison with 1977, an expansion of the area under cultivation by 400 acres (145 ha.) is to be observed. As a result, the situation of 1976, when 31,000 acres (12,550 ha) were under cultivation, has been virtually re-established. Of significance is the increasing cultivation of bitter varieties.

The preliminary breakdown of cultivation areas in 1978 in comparison with the situation of the previous year, is shown below:

		Washington	Oregon	lđaho	California	Total
1977 1978	ha ha	8.386 8.642	2.220 2.217	1.179 1.089	611 593	12.396 12.541
Difference	ha	+ 256	— 3	90	1 8	+ 145

The special allotment of 1 million lbs (450 tonnes) of Fuggles remains unchanged until 1982.

Cultivation Area 1978

- -- -

· . . .

The cause of unsatisfactory producer prices is indisputably the world-wide over-production of hops. In view of this situation, the European Community is demanding a reduction in the area under cultivation.

Information available to date indicates the following changes for 1978 as compared with 1977:

	Federal Republic	— Grubbing	ca.	1,500 ha.	
•	of Germany	Change in varieties	ca.	400 ha. (only 1978)
	Belgium	— Grubbing	ca.	100 ha.	
	France	— Grubbing	ca.	100 ha.	
	England	— Grubbing	ca.	25 ha.	
	European Commu	inity	ca.	2.125 ha.	
	USA	 New plantings 	ca.	145 ha.	
	real reduction		ca.	1.980 ha.	

If we assume an average yield of some 33 ztr. (1.65 tonnes) per ha. for this area, a reduction in production of some 65,300 ztr. (3,265 tonnes) of hops can be expected for 1978. In the opinion of the EC experts, however, this reduction in the production of hops will not suffice to bring the hop market into equilibrium again, so that the measures already initiated, will be continued until 1980. Clearing measures in the European Community are offset by an unknown expansion of hop cultivation in Eastern Europe.

1000

Nuremberg, June 15th, 1978

JOH. BARTH & SOHN



The publication of our Hop Report involves obtaining material from sources throughout the world. We wish to express our gratitude to all who assisted us.

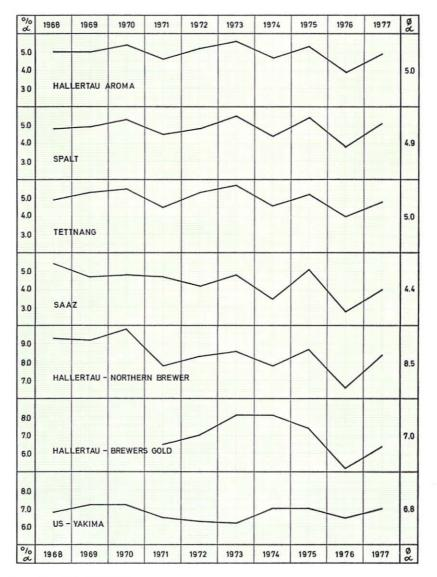
, i

-- -

Average Alpha Values over the last 10 Years

In an attempt to achieve a better utilization of the bittering substances in the brewery, hops are today mostly used in accordance with their alpha content. Using the processed products BARTH-X-TRAKT and BARTH-Pellets HOPAROM, Type 90 (standard) and Type 45 (concentrated), it is possible to ensure an always uniform hopping.

The methods of analysis were coordinated and improved in cooperation with internationally recognized institutes. The average values represented graphically below (as is, alpha conductometrically measured, in October/November) were obtained on the basis of several thousands of analyses carried out by our central laboratory at Wolnzach.



Worthy of particular note are:

- The approximately identical course of the curves in the same harvest year, which shows the significance of the influences of the weather independently of the variety and cultivation area and
- the generally falling tendency of the average values, in particular those of the bitter hops. An exception are the artificially irrigated US-Yakima hops, whose alpha content is subjected to smaller fluctuations.